

FPGA Implementation of Fault Tolerant Parallel Filters Based on Multiple bit Error Correction using Hamming Code



# U. Veeraraju<sup>1</sup> | K.Jyothi<sup>2</sup>

<sup>1</sup>PG Scholar, Department of ECE, Godavari Institute of Engineering and Technology, Rajahmundry, Andhra Pradesh, India.

<sup>2</sup>Associate Professor, Department of ECE, Godavari Institute of Engineering and Technology, Rajahmundry, Andhra Pradesh, India.

ABSTRACT

The paper describes about fault tolerant parallel filters based on Hamming Code for multiple bit error correction. This filter is used on the system when is important for reliability. The ECC using in every output bit of the filter and it's correct the error in output. For multiple bit error correction to use the hamming code as a ECC in this paper. This novel scheme of ECC allows more efficient protection. Another name of this technique is soft error correction. From analysis of the architecture the efficiency of the error correction is more compare to existing system and the leakage power is 0.113W.

**KEYWORDS:** Hamming code, error correction codes, filters.

Copyright © 201<mark>6 Int</mark>ernational Journal for Modern Trends in Science and Technology All rights reserved.

### I. INTRODUCTION

In the automotive, medical and space applications the present of electronics circuit is increased nowadays so, the devices reliability in this field is very important but the circuits are generate the some degree of fault tolerance. The tolerance of the devices is protected by Error correction codes.

Various methods are used for to protect a circuit from errors. One in the middle of the common techniques which can be used to correct the error is triple modular redundancy (TMR) [1]. The TMR technique attaches auxiliary data by three times in the data. The signal processing circuits for which Sum of Square (SOS) checking methods have been proposed [2]. This is a one of the error detection technique. It's impossible to detect all the faults.

Digital filters utilized as a part are finite impulse response (FIR) filters. As an example, reduced precision repeated data were utilized in FIR filters by reduce the area of implementing modular redundancy [3]. Soft errors possible to change the logical value of a circuit node creating a temporary error that can affect the system function. To ensure that soft errors do not affect the function of a circuit, a more different of techniques can be used [4]. Be classified among options is to design basic circuit blocks to minimize the probability of soft errors.

In this paper to introduce related work of the paper in section II. Then, in section III, we are discussed proposed system and hamming code. Section IV presents the simulation result of the paper. Finally Section V presents the conclusion of the paper.

## II. RELATED WORK

### A. The same response based parallel filter

A discrete time based filter implements the following equation:

$$y[n] = \sum_{l=0}^{\infty} x[n-l] \cdot h[l]$$

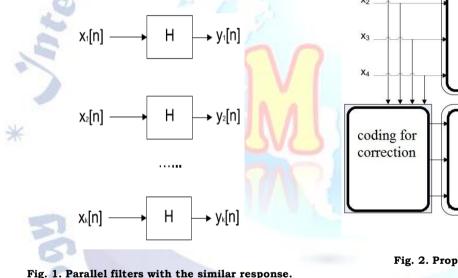
(1)

Where x[n] - input signal,

y[n] - output,

h[l] - impulse response of the filter.

When the impulse response h[l] is nonzero, only for the samples are finite number, the filter is known as a FIR filter, otherwise the filter is an infinite impulse response (IIR) filter. There are several structures to implement both finite and infinite impulse response filters. In the following, a set of k parallel filters with the similar response and divergent input signals are considered. These parallel filters are illustrated in Fig. 1. This kind of filter is found in some communication systems that use several channels in parallel. In data acquisition and processing applications is also common to filter several signals with the similar response. An interesting property for parallel filters is that the sum of any combination of the outputs  $y_i$  [n] can also be obtained by summing the corresponding inputs  $x_i$  [n] and filtering the resulting signal with the similar filter h.



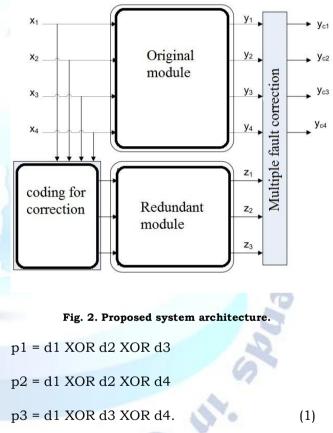
### III. PROPOSED SYSTEM

In proposed design to use the Hamming code for multiple bit error correction technique. The architecture for proposed system is show in figure 2. This is consists of the coding block, general block and redundant block. The redundant block is sum the input with different format for detect and correct the error in the output of the filter.

The data are given to the original module and coding block. The original module is generating the respective output for filter. The coding is sum the given signal and pass to the redundant block. The output of the original module (y1,y2,y3,y4) and redundant module (z1,z2,z3) is pass to the multiple bit error correction block, then the errors are detect and corrected in the multiple bit error correction block by using the hamming code.

### A. Hamming code

The new technique is based on the uses of the ECCs. A simple ECC takes a block of k bits and produces a block of n bits by adding n-k parity check bits. The parity check bits are XOR combinations of the k data bits. By properly designing those combinations it is possible to detect and correct errors. As an example, let us consider a simple Hamming code with k = 4 and n = 7. In this case, the three parity check bits p1, p2, p3 are computed as a function of the data bits d1, d2, d3, d4 as follows:



The data and parity check bits are stored and can be recovered later even if there is an error in one of the bits. This is done by recomputing the parity check bits and comparing the results with the values stored. In the example considered, an error on d1 will cause errors on the three parity checks; an error on d2 only in p1 and p2; an error on d3 in p1 and p3; and finally an error on d4 in p2 and p3.Therefore, the data bit in error can be located and the error can be corrected. This is commonly formulated in terms of the generating G and parity check H matrixes.

Generating and parity check matrixes of the Hamming code is given below

Encoding is successfully processed based on y = x XOR G and error detection is successfully processed based on s = y XOR H<sup>T</sup>. Correction is done using the vector s, known as syndrome, to identify the bit in error. Once the erroneous bit is identified, it is corrected by simply inverting the bit.

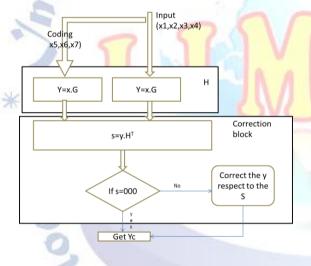


Fig. 3. Multiple bit error correction flow.

#### **IV. SIMULATION AND RESULT**

The simulate the proposed system architecture in Modelsim and to analysis the area, power, and delay of the proposed system in Spartan 6 by using Xilinx software. The simulation result for the filter is shows in figure 4. The synthesis report of the proposed system is shown in fig 5. Finally the comparison of the proposed system is detailed in table I.

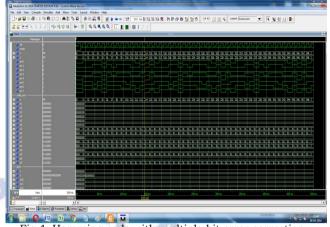


Fig.4: Hamming code with multiple bit error correction simulation result

e Edit Xew Wendow Layout Belg → Edid III: X D D X 100 0	- 	8 5 5 2 12						
Design Overview	tog_filter_hamming Project States (#h/14/2016 - 18/22/21)							
Bonny (     Bonny)     Bonny (     Bonny (     Bonny)     Bonny (     Bon	President File:	Project File: FAR.vise				fo Dras		
	Hodale Same	to fite Jamme		Suplementation State:		Placed and Routed		
	Target Device:	x06dx152-2fgp404		+ Ernors		No Empire		
	Product Version:	28 14.2	• Warnings:		2.Warm	2/Warrings (Dines)		
	Design Goal:	Enlanced	Routing Results:		AL Signal	All Skanelis Completely Routed		
	Design Strategy:	Nins Default Surivated	Timing Constraints:					
	Invironmenti	Suntern Sections	Final Taxing Scores		© Close	<ul> <li>(Investigant)</li> </ul>		
	Device Utilization Semmary [							
	Shor Legic Oblication		Used	Aculable	Utilization	Bole(s)		
	Number of Sice Registers			194,304	01			
	Number of Size LUTs		90	6 92,152	1%			
	Number used as logic		55	4 92,152	15			
	Number using OE output only		41					
	Number using OS output only							
	Number using 05 and 05			3				
	Number used as ROM			0				
	Number used as Memory			21,680	05			
	Number of accupted Sloes		2	23,038	15			
	Number of MUNCIs used		1	4,075	15			
	Number of LUT Flip Flip pairs used							
Calizip Pagerdis Calizi Manage Fitzing Optional Dirigi Sonnay Contents Diron Cook Hopotennin Book Usersyn Book Wannya Book Wannya	Number with an unused Hip Hup		55	4 594	200%			
	Number with an unused UUT			524	01			
	Number of fully used LUT FF pairs							
	Number of slice register sites lost to control set restrictions			104,304				
	Number of bonded 2001		x					
	Sumber of EANS MEVILES							
	Number of RAMBIENERs			536	05			
	Number of BUPI02/BUPI02_20149			1 32				
	Surface of BUFICIPE(BUFICIPE, 2026)							
	Surber of BUFG, BUFGHUNS			16				
	Number of DON(DON_CUSERIes			12	0%	Solvy PC Issues		
	Design Summary		0					

Fig.5: Hamming code with multiple bit error correction synthesis report

Table 1: comparison						
	Existing system	Proposed system				
Area	48	743				
Power (W)	0.10	0.113				
Delay(ns)	12.05	41.05				

### V. CONCLUSION

This brief has presented a novel scheme to protect parallel filters. The design of the fault error correction based filter using hamming codes is gives the efficient error correction. So finally we are design an efficient architecture design for Error correction. In future to use the others ECC's for the multiple bits error correction.

#### REFERENCES

- M. Nicholaidis, "Design for soft error mitigation," IEEE Trans. Device Mater. Rel., vol. 5, no. 3, pp. 405-418, Sep. 2005.
- [2]. A. Reddy and P. Banarjee "Algorithm-based fault detection for signal processing applications,"

IEEE Trans Comput,. vol.39, no 10, pp. 1304-1308, Oct. 1990.

- [3]. B. Shim and N. Shanbhag, "Energy-efficient soft error-tolerant digital signal processing," IEEE Trans. Very Large Scale Integr. (VLSI) Syst., vol. 14, no. 4, pp. 336-348, Apr. 2006.
- [4]. M. Nicolaidis, "Design for soft error mitigation," IEEE Trans. Device Mater. Rel., vol. 5, no. 3, pp. 405–418, Sep. 2005.
- [5]. B. Shim and N. Shanbhag, "Energy-efficient soft error-tolerant digital signal processing," IEEE Trans. Very Large Scale Integr. (VLSI) Syst., vol. 14, no. 4, pp. 336–348, Apr. 2006.
- [6]. T. Hitana and A. K. Deb, "Bridging concurrent and non-concurrent error detection in FIR filters," in Proc. Norchip Conf., 2004, pp. 75–78.
- [7]. Y.-H. Huang, "High-efficiency soft-error-tolerant digital signal processing using fine-grain subword-detection processing," IEEE Trans. Very Large Scale Integr. (VLSI) Syst., vol. 18, no. 2, pp. 291–304, Feb. 2010.
- [8]. S. Pontarelli, G. C. Cardarilli, M. Re, and A. Salsano, "Totally fault tolerant RNS based FIR filters," in Proc. IEEE IOLTS, Jul. 2008, pp. 192– 194.
- [9]. Z. Gao, W. Yang, X. Chen, M. Zhao, and J. Wang, "Fault missing rate analysis of the arithmetic residue codes based fault-tolerant FIR filter design," in Proc. IEEE IOLTS, Jun. 2012, pp. 130-133.
- [10]. P. Reviriego, C. J. Bleakley, and J. A. Maestro, "Structural DMR: A technique for implementation of soft-error-tolerant FIR filters," IEEE Trans. Circuits Syst., Exp. Briefs, vol. 58, no. 8, pp. 512–516, Aug. 2011.
- [11]. P. P. Vaidyanathan. Multirate Systems and Filter Banks. Upper Saddle River, NJ, USA: Prentice-Hall, 1993.
- [12]. Sibille, C. Oestges, and A. Zanella, MIMO: From Theory to Implementation. San Francisco, CA, USA: Academic Press, 2010.
- [13]. P. Reviriego, S. Pontarelli, C. Bleakley, and J. A. Maestro, "Area efficient concurrent error detection and correction for parallel filters," IET Electron. Lett., vol. 48, no. 20, pp. 1258–1260, Sep. 2012.
- [14]. OPPENHEIM AND R. W. SCHAFER, DISCRETE TIME SIGNAL PROCESSING. UPPER SADDLE RIVER, NJ, USA: PRENTICE-HALL 1999.
- [15]. S. Lin and D. J. Costello, Error Control Coding, 2nd ed. Englewood Cliffs, NJ, USA : Prentice-Hall. 2004.



rnal for